Requesting Financial Assistance via MyChart

Log into or sign up for your MyChart account

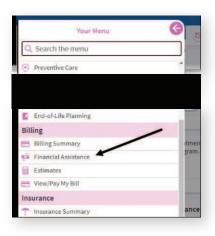
https://www.hennepinhealthcare.org/mychart/

It's easy to request financial aid by following these simple steps:

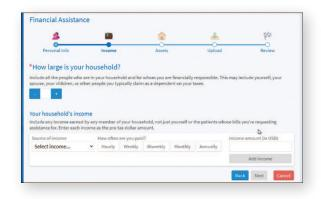
1. Click the Menu button



2. Scroll down to the Billing section



3. Click on Financial Assistance



4. Enter the size of your household and your income

(Please note: If your income is \$0, do not choose the "hourly" option)





Requesting Financial Assistance via MyChart

5. Enter your assets

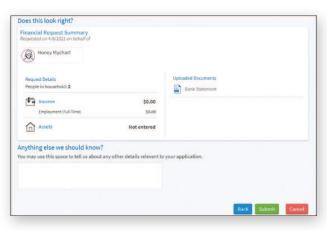


6. You can upload documents for proof of assets or immigration status but they are not required, a Financial Counselor will request them if they are needed





7. Review Financial Request Summary



8. Submit application

